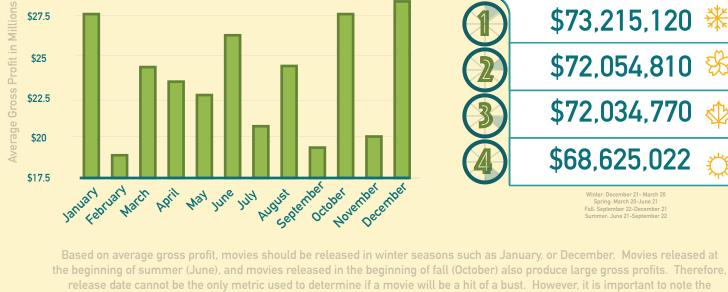


How can you predict which movies will be a hit or a bust?

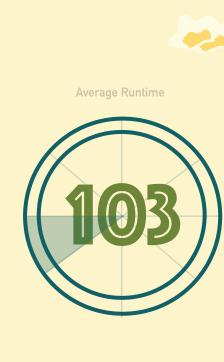


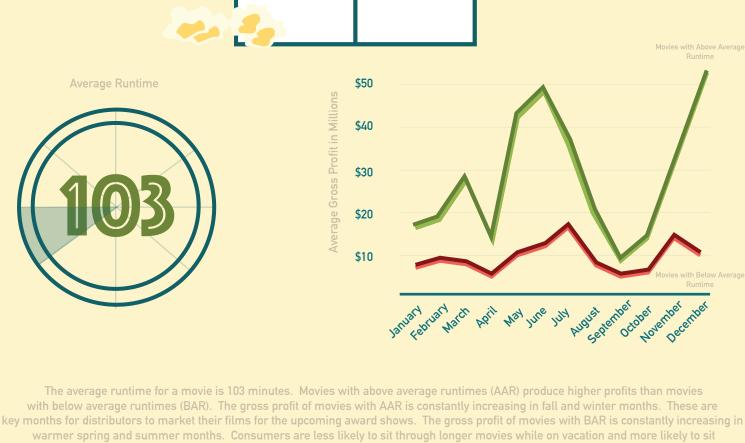


\$30

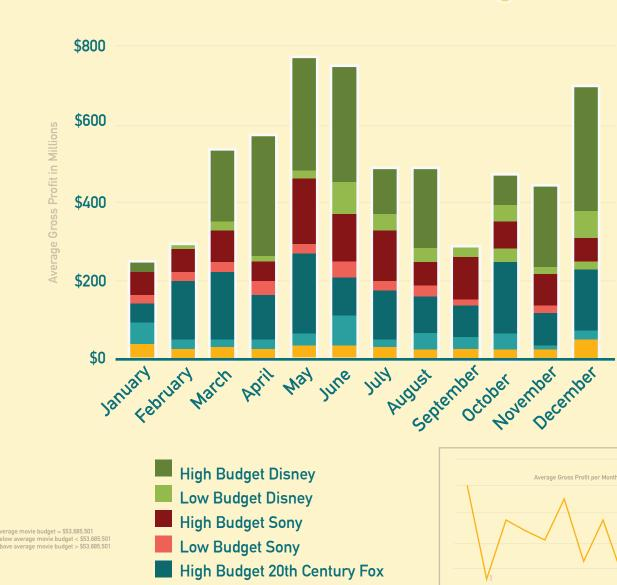
\$73,215,120 \$72,054,810 \$72,034,770 \$68,625,022

fluctuation during profitable months. For example, December and January produce higher profit because they are movie award months. There is also a decrease in gross profits in February as a result of holidays and the Superbowl, and then again in September when kids go





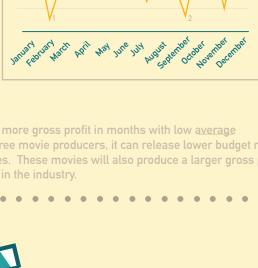
through shorter movies.

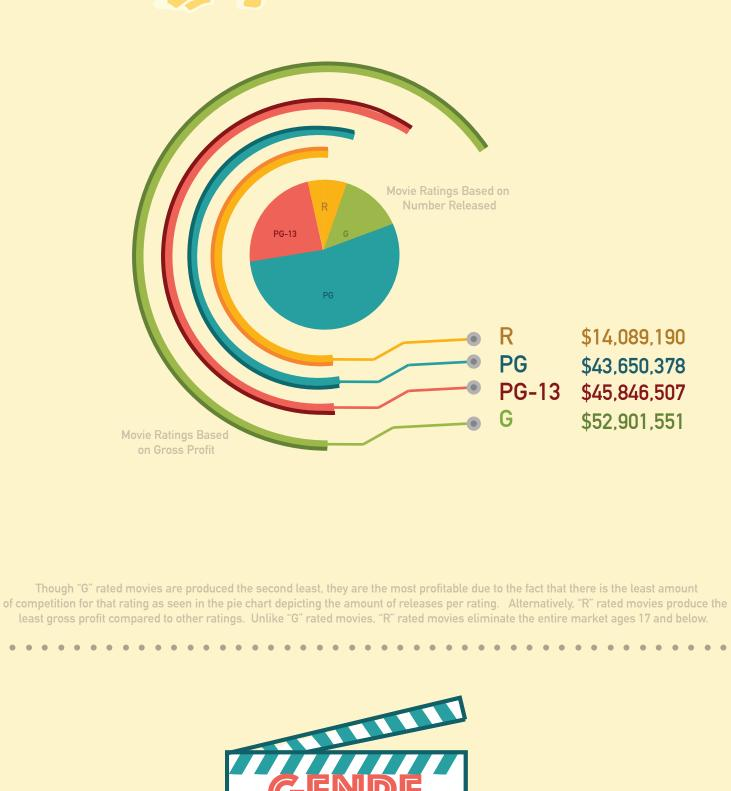




Low Budget 20th Century Fox

**Average** 





June

November

Months with Highest

**Gross Profits per Genre** 

May

81,097,438

**Action** 

\$34,502,240

Average Runtime per Genre

\$



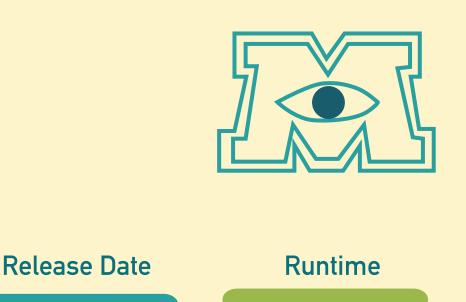


**Production** 

122,074,601

\$57,647,836

**Building Monster's University** 





Monster's University (MU), a "G" rated animation, was released with the highest profitable rating and genre. One of the best months to release a movie with above average runtime is in June. Additionally, animations produce higher gross profits when the movie has an above average runtime. Lastly, the second highest profitable month for Disney is June. MU followed the recommended metrics that produced highest gross profit outcomes and earned an above average gross profit. Average gross profit is \$14,907,664.



http://www.imdb.com https://www.quora.com/What-are-the-best-months-to-release-a-movie-for-theatrical-viewing

Rating

Sources **NBCU Data Set Provided** http://www.boxofficemojo.com

NBC Universal Emily Erdmann Fox School of Business Tuf42441

JUNE

NBC & UNIVERSAL